





#### For More Information:



Christopher Pesce
Associate Broker
Douglas Elliman Commercial - Long Island

516.557.5686 christopher.pesce@elliman.com



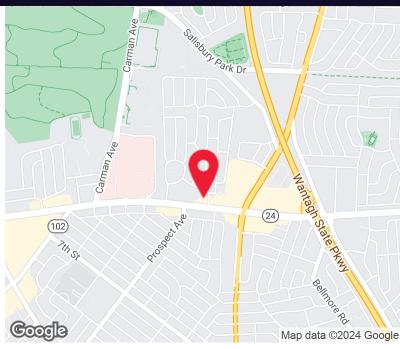
Kenneth Hester

Licensed Real Estate Salesperson Douglas Elliman Commercial - Long Island 516.641.0342 kenneth.hester@elliman.com



# 2373 Hempstead Turnpike East Meadow, NY 11554





Offering	Summary
911911119	Gairming

Lease Rate:	\$32.00 SF/yr (MG)
Building Size:	12,987 SF
Available SF:	4,000 SF
Zoning	Business X
Number of Units:	6

## **Property Overview**

+/- 4,000 SF Retail / Medical / Office Space Available for Lease on busy Hempstead Turnpike in East Meadow! Incredible brand recognition with Over 49,000+ vehicles per day passing this location! It's no wonder why this property is surrounded by many national tenants. The space consists of +/-2,000 SF on the ground level and +/- 2,000 SF on the Lower Level with access by stairs and chair lift. Ample parking with over 80 parking spaces. The space was previously a surgical center for animals. For more information, contact us at 631-858-2470.

### **Property Highlights**

- 49,000+ vehicles per day pass this location
- · Surrounded by National Tenants
- · Over 80 parking spaces

For More Information:



#### **Christopher Pesce**

Associate Broker
Douglas Elliman Commercial - Long Island
516.557.5686
christopher.pesce@elliman.com



#### Kenneth Hester

Licensed Real Estate Salesperson
Douglas Elliman Commercial - Long Island
516.641.0342
kenneth.hester@elliman.com







# 2373 Hempstead Turnpike East Meadow, NY 11554




















For More Information:





Associate Broker
Douglas Elliman Commercial - Long Island
516.557.5686
christopher.pesce@elliman.com



#### Cenneth Hester

Licensed Real Estate Salesperson Douglas Elliman Commercial - Long Island 516.641.0342 kenneth.hester@elliman.com







## 2373 Hempstead Turnpike East Meadow, NY 11554



#### **Lease Information**

Lease Type:	MG	Lease Term:	Negotiable
Total Space:	4,000 SF	Lease Rate:	\$32.00 SF/yr

## **Available Spaces**

Suite	Tenant	Size (SF)	Lease Type	Lease Rate	Description
2373	Available	4,000 SF	Modified Gross	\$32.00 SF/yr	+/- 4,000 SF Retail / Medical / Office Space Available for Lease on busy Hempstead Turnpike in East Meadow! Incredible brand recognition with Over 49,000+ vehicles per day passing this location! It's no wonder why this property is surrounded by many national tenants. The space consists of +/-2,000 SF on the ground level and +/- 2,000 SF on the Lower Level with access by stairs and chair lift. Ample parking with over 80 parking spaces. The space was previously a surgical center for animals. For more information, contact us at 631-858-2470.

For More Information:



### **Christopher Pesce**

Associate Broker
Douglas Elliman Commercial - Long Island
516.557.5686
christopher.pesce@elliman.com



#### Kenneth Hester

Licensed Real Estate Salesperson
Douglas Elliman Commercial - Long Island
516.641.0342
kenneth.hester@elliman.com







## 2373 Hempstead Turnpike East Meadow, NY 11554



For More Information:



#### **Christopher Pesce**

Associate Broker
Douglas Elliman Commercial - Long Island
516.557.5686
christopher.pesce@elliman.com



#### Kenneth Hester

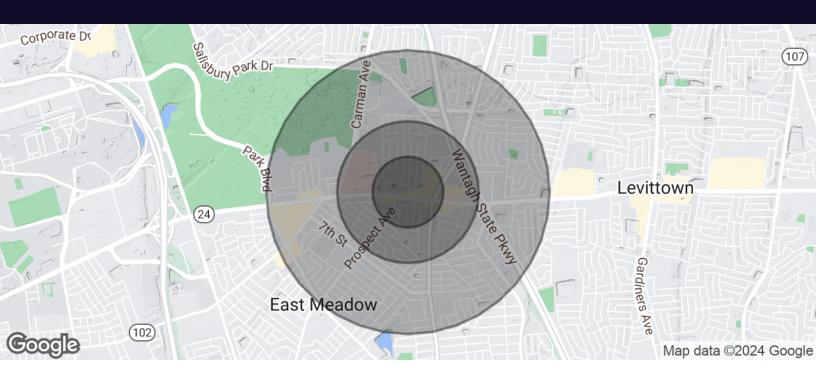
Licensed Real Estate Salesperson
Douglas Elliman Commercial - Long Island
516.641.0342
kenneth.hester@elliman.com







# 2373 Hempstead Turnpike East Meadow, NY 11554



Population	0.25 Miles	0.5 Miles	1 Mile
Total Population	1,592	6,341	20,555
Average Age	46.9	44.8	43.8
Average Age (Male)	45.8	44.5	42.6
Average Age (Female)	45.3	48.4	46.9

Households & Income	0.25 Miles	0.5 Miles	1 Mile
Total Households	456	1,961	6,686
# of Persons per HH	3.5	3.2	3.1
Average HH Income	\$152,640	\$114,643	\$123,917
Average House Value	\$480,141	\$490,634	\$459,820

For More Information:



### **Christopher Pesce**

Associate Broker
Douglas Elliman Commercial - Long Island
516.557.5686
christopher.pesce@elliman.com



### Kenneth Hester

Licensed Real Estate Salesperson Douglas Elliman Commercial - Long Island 516.641.0342 kenneth.hester@elliman.com









## WE ARE COMMERCIAL REAL ESTATE

Commercial real estate involves more than just property listings. To get the most effective results, you need to partner with a company that has a full complement of services and an in-depth team of professionals to help with all of your needs. Douglas Elliman's team of commercial real estate experts is committed to unrivaled performance standards when working with tenants, investors, purchasers and owners. We represent all major property types including office, industrial, retail, apartment and land. We treat each other each assignment with commitment and focus, from a single transaction in a local market to national and multi-market assignments. We help negotiate contracts, coordinate construction and provide both property management as well as ongoing advisory service to satisfy your changing real estate needs. Our breadth of market knowledge, unprecedented network and use of innovative technology extend to all types of property transactions.

For More Information:



